

#### Stretch that net...and PULL!




### Turning the seine towards home...







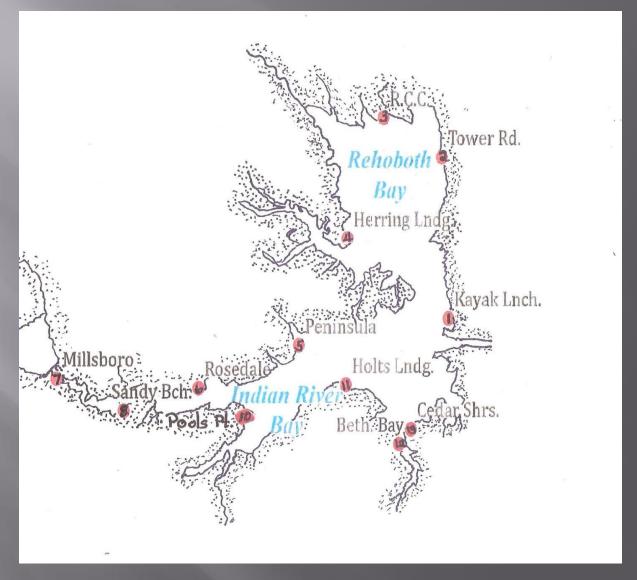
Mostly the critters cooperate....But Oh, not the American eel...







#### 4 REHOBOTH AND 7 INDIAN RIVER BAY SITES



#### 5 LITTLE ASSAWOMAN BAY SITES





#### CITIZEN SCIENCE AT WORK

#### FISH COLLECTED

**2011 – 55,908 OF 37 SPECIES** 

**2012 – 46,043 OF 45 SPECIES** 

2013 - 26,059 OF 49 SPECIES

**TOTAL – 127,753 OF 61 SPECIES** 

#### **BLUE CRABS COLLECTED**

2012 - 5,050

2013 - 4,0897

**TOTAL - 9,147** 


#### **IN-FIELD VOLUNTEERS**

2011 – 32

2012 - 66

2013 – 115

IN-FIELD VOLUNTEER HOURS – 2013 1,049.5 (26.2 WORK WEEKS)



#### **Overall Catch for Each Year of Study**

2011 – 55,908 of 37 SPECIES

2012 – 46,043 OF 45 SPECIES

2013 – 25, 802 OF 49 SPECIES

TOTAL – 127,753 OF 61 SPECIES

BLUE CRABS COLLECTED

2012 - 5,022

2013 - 4,097

TOTAL BLUE CRABS – 9,119

#### **NEW SPECIES FOR 2013**

**GIZZARD SHAD** SMALLMOUTH FLOUNDER STRIPED SEAROBIN WINDOWPANE

# BLUEGILL



## GIZZARD SHAD



### ATLANTIC MOONFISH



## POLLOCK



# REDFIN PICKEREL



# SKILLETFISH



# SMALLMOUTH FLOUNDER



## STRIPED SEAROBIN



# WINDOWPANE



# COMPARISON OF 2013 TO 2011 AND 2012 SPECIES ABUNDANCES

_	2011>2013	2011>2013
TOTAL SPECIES	26	28
SPECIES WITH AT LEAST	17	9
25 SPECIMENS IN A YEAR		
TARGET SPECIES	8	6
_	2012>2013	2013>2012
TOTAL SPECIES	25	24
SPECIES > 25 IN EITHER YEA	AR 11	10
TARGET SPECIES	6	8

# COMPARISON OF 2013 TO 2011 AND 2012 SPECIES ABUNDANCES

_	2011>2013	2011>2013
TOTAL SPECIES	26	28
SPECIES WITH AT LEAST	17	9
25 SPECIMENS IN A YEAR		
TARGET SPECIES	8	6
_	2012>2013	2013>2012
TOTAL SPECIES	25	24
SPECIES > 25 IN EITHER YEA	AR 11	10
TARGET SPECIES	6	8

#### **TOP 10 SPECIES – 2011-Draft 2013**

2011	2012	Draft 2013
1. Atlantic silverside	Mummichog	Atlantic silverside
22,448; 44.1%	17,239; 37.5%	9,371; 36.0%
2. Mummuchog	Striped killfish	Mummichog
13,013; 25.5%	9,196; 20.0%	9,078; 34.8%
3. Striped killifish	Spot	Striped killifish
9,338; 18.4%	8,219; 17.9%	2,397; 9.2%
4. Silver perch	Atlantic silverside	White mullet
2,447; 4.8%	5,304;11.5%	1,259; 4.8%
5. Atlantic menhaden	Sheepshead minnow	Bay anchovy
768; 1.5%	2,304; 5.0%	853; 3.3%
6. Sheepshead minnow	Atlantic menhaden	Summer flounder
744; 1.5%	1,427; 3.1%	650; 2.5%
7. Bay anchovy	Silver perch	Sheepshead minnow
511; 1.0%	647; 1.4%	556; 2.1%
8. White mullet	Bay anchovy	Atlantic menhaden
501; 1.0%	570; 1.2%	409; 1.6%
9. Atlantic croaker	White mullet	Winter flounder
99; 0.2%	474; 1.0%	367; 1.4%
10. Oyster toadfish	Pinfish	Striped mullet
62; 0.1%	112; 0.2%	164; 0.6%
<b>Top 5 Species – 94.3%</b>	91.9%	88.1%
Top 10 - 98.1%	98.8%	96.3%

## ATLANTIC CROAKER



### BLUEFISH



## SILVER PERCH



# STRIPED BASS



## SUMMER FLOUNDER







# WEAKFISH



# WINTER FLOUNDER



## ATLANTIC MENHADEN



### ATLANTIC SILVERSIDE



# **BAY ANCHOVY**



# MUMMICHOG





## SHEEPSHEAD MINNOW



## STRIPED KILLIFISH



## WHITE MULLET



# Annual Ranks (#collected) of Target Species of Fishes 2011-2013

#### PREDATORY SPECIES

	2011	2012	2013
Atlantic croaker	9(99)	32(5)	17(38)
Bluefish	20(33)	25(13)	13(82)
Silver perch	4(2447)	7(647)	11(139)
Striped bass	16(45)	19(22)	18(27)
Summer flounder	18(40)	12(62)	6(650)
Weakfish	11(57)	27(10)	29(3)
Winter flounder	20(34)	16(33)	9(367)

# Annual Ranks (#collected) of Target Species of Fishes 2011-2013

#### **FORAGE SPECIES**

	2011	2012	2013
Atlantic menhaden	5(768)	6(1427)	8(404)
Atlantic silverside	1(22448	) 4(5304)	1(9371)
Bay anchovy	7(511)	8(570)	5(853)
Mummichog	2(13013	) 1(17239	9) 2(9078)
Sheepshead minnow	6(744)	5(2304)	7(556)
Striped killifish	2(9338)	2(9196)	3(2397)
White mullet	8(501)	9(474)	4(1259)

# In 2013 we had 9 newbies and some failed to repeat

#### Newbies:

Bluegill
Gizzard shad
Moonfish
Pollock
Redfin pickerel

Skilletfish
Smallmouth flounder
Striped Searobin
Windopane

#### Not recollected:

Atlantic herring Gray snapper Inland silverside Lined seahorse Northern puffer Sheepshead
Spotfin killifish
Striped blenny
Striped blenny
Striped cusk-eel

### **NEW FINDINGS IN 2013**

- 1. RAINFALL Too much, too often
- 2. STRIPED BASS Spawning in both systems
- 3. SUMMER FLOUNDER Everywhere!!
- 4. WINTER FLOUNDER See summer flounder
- 5. BLUEFISH Watch your toes in Florida
- 6. WEAKFISH Nearly absent
- 7. MULLET Happy predators
- 8. BLUE CRABS ???????????????????????
- 9. SITES1 & 1A Comparative sample

# New Findings Cont'd: Pigfish-Interbreeding or Mutation? Only Roy Miller knows...



## Finis







The End of Our Tail







## Annual Ranking of Target Species in Top 10 Species Collected

Species	2011	2012	2013
Atlantic croaker	9	-	-
Bluefish		-	-
Silver perch	4	7	- 1
Striped bass		-	
Summer flounder		-	6
Weakfish	-	-	-
Winter flounder	-	-	9
Atlantic menhaden	5	6	8
Atlantic Silverside	1	4	1
Bay Anchovy	7	8	5
Mummichog	2	1	2
Sheepshead minnow	6	5	7
Striped killifish	3	2	3
White mullet	8	9	4

## Annual Ranking of Target Species in Top 10 Species Collected

Species	2011	2012	2013
Atlantic croaker	9		_
Atlantic menhaden	5	6	8
Atlantic silverside	1	4	1
Bay Anchovy	7	8	5
Bluefish		-	
Mummichog	2	1	2
Sheepshead minnow	6	5	7
Silver perch	4	7	-
Striped bass		-	
Striped killifish	3	2	3
Summer flounder		-	6
Weakfish		-	
White mullet	8	9	4
Winter flounder		-	9















### What we do.....



One 100 ft. pull with 30' seine per site twice a month - April through October

Count every fish and measure 25 of each species



## Seining ain't easy...but It's fun...













#### CIB FISH SPECIES LIST FOR 2012

American eel
Atlantic croaker
Atlantic menhaden
Atlantic needlefish
Atlantic silverside

Atlantic silverstripe halfbeak\*

Banded killifish
Bay anchovy

Blackcheek tonguefish\*

Black drum

Black sea bass\*

Bluefish

Bluntnose stingray

Crevalle jack

Florida pompano\*

Grey snapper\*

Hogchoker

Inland silverside

Largemouth bass

Mummichog

Naked goby

Northern kingfish

Northern pipefish
Northern puffer

Northern sennet\*

Oyster toadfish Permit\*

Pinfish

Rainwater killifish

Sheepshead

Sheepshead minnow

Silver perch

Spot

Spotfin mojarra Spotted hake\*

Striped anchovy

Striped bass

Striped blenny

Striped killifish

Striped mullet\*

Summer flounder

Weakfish

White mullet

Winter flounder

## In the 2011 & 2012 Surveys 55 species of fish were collected

Alewife

American eel

Atlantic croaker

Atlantic herring

Atlantic menhaden

Atlantic needlefish

Atlantic silverside

Atlantic silverstripe halfbeak

Banded killifish

Bay anchovy

Black crappie

Blackcheek tonguefish

Black drum

Black seabass

Bluefish

Bluegill

Bluntnose stingray

Cownose ray

Crevalle jack

Florida pompano

Fourspine stickleback

Gray snapper

Hogchoker

Inland silverside

Largemouth bass

Lined seahorse

Mummichog

Naked goby

Northern kingfish

Northern pipefish

Northern puffer

Northern sennet

Oyster toadfish

Pinfish

Pumpkinseed

Rainwater killifish

Sheepshead

Sheepshead minnow

Silver perch

Spot

Spotfin killifish

Spotfin mojarra

Striped anchovy

Striped bass

Striped blenny

Striped hake

Striped cusk-eel

Striped killifish

Striped mullet

Summer flounder

Weakfish

White mullet

White perch

Winter flounder

Yellow perch

# In 2012 we had some newbies and some failed to repeat

#### Newbies:

Atlantic silverstripe halfbeak Blackcheek tounguefish Black sea bass Florida pompano Grey snapper Largemouth bass
Northern puffer
Northern sennet
Permit
Spotted hake

#### Not recollected:

Alewife
Atlantic herring
Cownose ray
Fourspine stickleback
Lined seahorse
Pumpkinseed
Spotfin killifish
Striped cusk-eel
White perch

# 2012 Bluntnose Stingray - in a different league altogether

JUST A BIT CAUTIOUS...

**REASON WHY!** 





#### Most Abundant Species in 2012 and 2011

#### For the Same 16 Sites

	2012 (Draft)		Rank	2011
15,668	Mummichog	1	22,448	Atlantic silverside
9,855	Spot (57 in 2011)	2	13,013	Mummichog
9,130	Striped killifish	3	9,338	Striped killifish
6,533	Atlantic silverside	4	2,447	Silver perch
2,260	Sheepshead minno	w 5	768	Atlantic menhaden
1,429	Atlantic menhaden	6	744	Sheepshead minnow
570	Silver perch	7	571	Bay anchovy
545	Bay anchovy	8	501	White mullet
471	White mullet	9	99	Atlantic croaker (9 in 2012)
110	Pinfish (8 in 2011)	10	62	Oyster toadfish (76 in 2012)
	44 #0	F SPE	CIES	39
4	7,144 TOTA	L SPE	CIMENS	50,883
9	92.2% SI	PECIE	5 1-5	94.4%
	98.8% SI	PECIE:	5 1-10	98.1%

# Most Abundant Catches in 2011: Atlantic silverside, mummichog, striped killifish & silver perch (90%) of catch



Atlantic silverside

Mummichog



### Striped Killifish



### **Silver Perch**



# Most Abundant Catches in 2012: Mummichog, spot, striped killifish & sheepshead minnow(92.2%) of catch



**MUMMICHOG** 

Spot



### **Striped Killifish**



## **Sheepshead Minnow**



# In 2011 Atlantic Silverside, silver perch, and Atlantic croaker were substantially more abundant







# In 2012 Spot, pinfish, and Atlantic menhaden and sheepshead minnow were more abundant




#### Catch Comparisons of 2011 and 2012

Month	Monthly Catch*		Running Totals*		Difference*
-	2011	2012	2011	2012	from 2011
April	2,076	9,911	2,076	9,911	+7,200
May	7,432	15,663	9,508	25,574	+16,000
June	7,967	7,369	17,475	32,943	+15,500
July	9,933	4,868	27,408	37,811	+10,400
August	6,610	4,469	34,018	42,280	+8,262
September	11,557	2,361	45,269	45,168	-120
October	5,313	2,006	50,582	47,139	-3,450

<sup>\*</sup>Data from the same 16 sites sampled in each year

#### THE DELAWARE CENTER FOR THE INLAND BAYS

#### INSHORE FISH SURVEY OF REHOBOTH BAY, INDIAN RIVER AND BAY AND LITTLE ASSAWOMAN BAY FOR 2011



#### RONNIE J. KERNEHAN, DENNIS H. BARTOW, CAROLYN KELLY, LYNN LAMBERTSON AND COLLEEN KERNEHAN BEST

OCTOBER 2012

Report may be accessed via www.inlandbays.org

## New Fish Findings from 2011 and 2012 CIB Fish Studies

## Striped bass

- A. Successful spawning Indian River and Little Assawoman in 2011
- B. Limited success Indian River in 2012, not Little Assawoman

## II. Atlantic silverside

- A. Substantially lower abundance by nearly 75% IN 2012
- B. Not lower in Delaware Bay at Cape Henlopen

#### III. Spot

- 2012 year class very strong, substantially more at all 16 sites

## IV. Pinfish

- 2012, 12X collected than 2011, smaller specimens

### V. Weakfish

- very few young of 2012 year class, 1/7 of 2011 catch

## VI. <u>Largemouth bass</u>

- young found at 25ppt salinity, no recorded presence > 10ppt

### VII. Black drum

- 5X higher catch in 2012

#### VIII. Blue crab

- 4,750 in 2012; 3,650 < 1 year old; 1,000 1-2 yrs; 100adults

## IX. Important Nursery Areas

- certain sites identified for consistently higher abundance
- Atlantic menhaden, bay anchovy, silver perch, weakfish

## X. <u>Dissolved oxygen</u>

- not as limiting for fish abundance as expected in many locations

## Forage Fish:



entimet

610

## **PREDATORS**

## STRIPED B ASS





## ATLANTIC CROAKER







BLUEFISH

# Quiz

# Now Let's Play That Game ....

ARE YOU SMARTER THAN A 5<sup>TH</sup> GRADER?


# NAME

THAT

FISH















# AND THE WINNER IS.....

## **Check out the Back Counter for the Following:**

- 1. FISH REFERENCES
- 2. TEAM SIGN-UPS (NEW VOLUNTEERS)
- 3. LIST OF ITEMS VOLUNTEERS NEED
- 4. MAPS OF SAMPLING SITES
- 5. DESCRIPTION OF LOCATION OF SITES
- 6. INLAND BAYS ID MANUALS
- 7. CLIPBOARD CASE
- 8. 2011 Report

# FINIS



THE END OF OUR TAIL

# QUESTIONS 7





#### THE DELAWARE CENTER FOR THE INLAND BAYS

#### INSHORE FISH SURVEY OF REHOBOTH BAY, INDIAN RIVER AND BAY AND LITTLE ASSAWOMAN BAY FOR 2011



# APPENDIX CUMULATIVE DATA – ALL SITES APRIL THROUGH OCTOBER/NOVEMBER 2011 ARCHIVAL COPY – SPECIES SORT

RONNIE J. KERNEHAN, DENNIS II. BARTOW, CAROLYN KELLY, LYNN LAMBERTSON AND COLLEEN KERNEIIAN BEST

OCTOBER 2012

#### **TOUGHIES**

- 1. ATLANTIC / INLAND / ROUGH SILVERSIDES
- 2. ATLANTIC SILVERSIDE/BAY AND STRIPED ANCHOVIES
- 3. SPOT AND ATLANTIC CROAKER
- 4. SILVER PERCH AND WEAKFISH
- 5. WINTER AND SUMMER FLOUNDER
- 6. MUMMICHOG AND STRIPED KILLIFISH
- 7. MUMMICHOG AND BANDED KILLIFISH
- 8. MUMMICHOG AND RAINWATER KILLIFISH
- 9. PERMIT AND FLORIDA POMPANO
- **10.WHITE AND STRIPED MULLETS**

# APRIL SAMPLING – COMBINED TEAMS SECOND HALF OF MONTH

1 & 5 - REHOBOTH BAY

2 & 6 – INDIAN RIVER AND BAY (THE PENINSULA TO SANDY BEACH NEXT TO IRPP

3 & 7 – INDIAN RIVER BAY SOUTH (BETHANY TO DAGSBORO

**4 & 8 – LITTLE ASSAWOMAN BAY** 

Oh My - A New form.....

Spaces provided for the 1<sup>st</sup> 25 fish measured; over 25 counts go in the gray area.

#### 2013 INLAND BAYS INSHORE FISH SAMPLING PROGRAM

DATE:	ATE: SAMPLING SITE: #1 Ka					ayak Launch			
Time of Collection:	START: STOP:		TIDE (Circle):	HF MF	LF I	не ме	LE		
WEATHER: (circle)	1. Su	nny/clear vercast	Partly Cloudy     Raining						
DO (ppm):	SALIN	NITY (ppt):	WATER TEMP (°C):						
TEAM #: TEAM MEMBERS:		Team Lead	er:						
			/ TO FACILITATE S cord # counted at						
SPECIES: BLUE CRABS <40 MM		40-140 MM			>140 MM				
				TOTAL	TOTAL COLLECTED:				
SPECIES:									
	-								
25+ Tally:					TOTAL COLLECTED:				
SPECIES:									
		-							
25+ Tally:				TOTAL	TOTAL COLLECTED:				
SPECIES:									
25+ Tally:					TOTAL COLLECTED:				
SPECIES:									
II									
25+ Tally:				TOTAL	TOTAL COLLECTED:				

**Return Data Sheets to:** 

Ron Kernehan or Loretta Smith/Receptionist at

**DE Center for the Inland Bays** 

## SUMMER FLOUNDER



# Mummichog and Striped Killifish





Mummichogs & Rainwater Killifish











# Permit and Florida Pompano





# White and Striped Mullet





## Silversides









# Atlantic Silverside/Bay & Striped Anchovies







# Spot and Atlantic Croaker

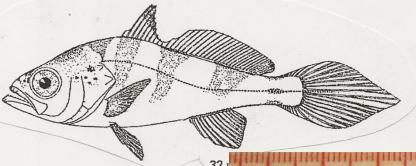
Juvenile 30





## SILVER PERCH & WEAKFISH






## We Advertise

**Back of Shirt** 

## **INLAND BAYS**



# INSHORE FISH SURVEY TEAM





## A "SUMMER" SPECIES





#### SUMMER FLOUNDER



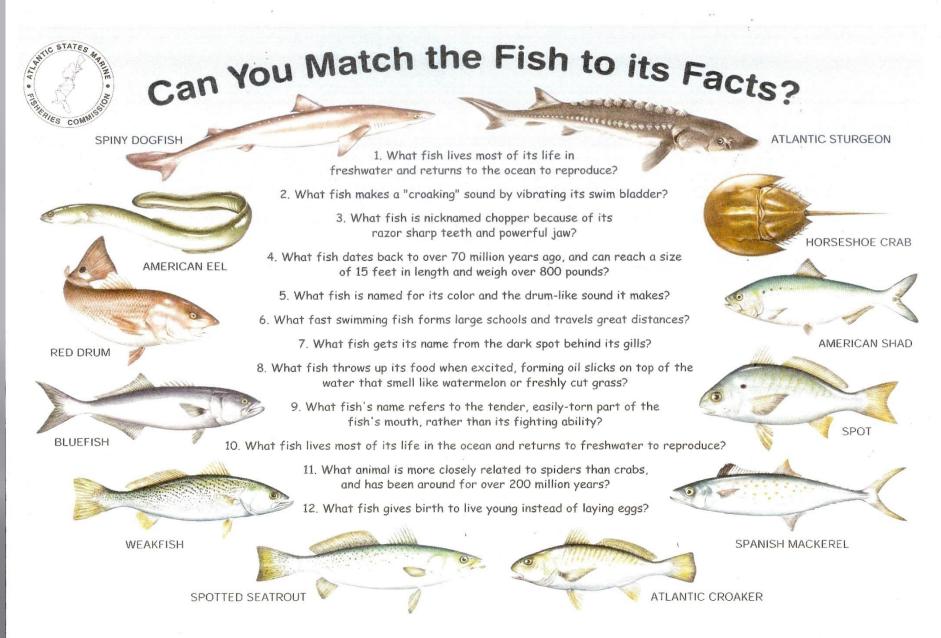
#### SUMMER FLOUNDER



### WINTER FLOUNDER







**Restoring Atlantic Coastal Fisheries (www.asmfc.org)** 





# It's time to play that popular game show...... NAME THAT SPECIES......



For 20 Points...



# It's time to play that popular game show...... NAME THAT SPECIES......



For 20 Points...





# IN 2012 SPOT AND SHEEPSHEAD WERE MORE ABUNDANT THAN IN 2011



**SPOT** 

SHEEPSHEAD MINNOW



#### Always surprises.....



Attack of the Alien Isopod.....

Attack of the Alien Copopod....



# "Sandy" stirred up the sand and handfuls of lobsters (not) could be scooped up.





### **PREDATORS**

#### STRIPED B ASS





#### ATLANTIC CROAKER





BLUEFISH

### FINIS



THE END OF OUR TAIL









## Mummichog





# Stripped Bass



## Summer Flounder

DORSAL VIEW


VENTRAL VIEW



#### **DRAFT COPY**

THE DELAWARE CENTER FOR THE INLAND BAYS

INSHORE FISH SURVEY OF REHOBOTH, INDIAN RIVER AND BAY AND LITTLE ASSAWOMAN BAY FOR 2011



RONNIE J. KERNEHAN, DENNIS H. BARTOW, CAROLYN KELLY, LYNN LAMBERTSON AND COLLEEN KERNEHAN BEST

OCTOBER 2012

## Bluefish



# Spot



### Atlantic Menhaden



#### Pinfish



# Bluntnose Stingray at Peninsula in 2011







## Stripped Killifish

MALE

**FEMALE** 





## Silver Perch



### Atlantic Silverside



# Spotfin Mojarra



# And Finally, a non-vertebrate: Grass Shrimp with Parasitic Isopod

